

SABRE SUPPORT

Customer Service 260-499-2100

WARRANTY

Chad Cook – Sabre Warranty ccook@forestriverinc.com

PARTS

Stacey Green sgreene@forestriverinc.com

CUSTOMER SERVICE MANAGER
Henry Sears
hsears@forestriverinc.com



SALES MANAGER/CENTRAL REGION
SHIRLEY CARTWRIGHT
REGIONAL SALES MANAGER
(574)780-3633
scartwright@forestriverinc.com





NORTHWEST CLAYTON BENDER REGIONAL SALES MANAGER (574)529-4805 cbender@forestriverinc.com



NORTHEAST DAN GILL REGIONAL SALES MANAGER (574)210-2425 dlgill@forestriverinc.com



SOUTHEAST STEVE TROYER REGIONAL SALES MANAGER (574)361-2377 sltroyer@forestriverinc.com



SOUTH CENTRAL
ANDY DOWNTON
REGIONAL SALES MANAGER
(574)226-9566
adownton@forestriverinc.com



SOUTHWEST ZACH JAKES REGIONAL SALES MANAGER (716)245-3590 zjakes@forestriverinc.com



MIDWEST TONY MYNHIER REGIONAL SALES MANAGER (269)680-9922 tmynhier@forestriveginc.com

SABRE AFFORDABLE LUXURY FIFTH WHEELS





















SCAN THIS CODE FOR MORE DETAILS. FORESTRIVERING.COM/SABRE

	25RLS	32GKS	33RLP	36FLX	36ML	36DBB	37FLH	37FLL	37RVMILES	38DBI
Hitch	1,325	1,815	2,128	2,115	2,182	2,055	2,345	2,570	2,235	2,120
UVW	7,950	10,200	11,858	11,900	12,158	12,963	12,400	12,100	13,183	12,378
CCC	2,447	2,800	2,540	3,072	2,087	2,800	2,717	2,972	3,052	2,062
Length	29'10"	34'10"	39'11"	41'1"	43'2"	43'2"	43'	42'9"	43'	43'1"
Height	12'8"	13'5"	13'5"	13' 5"	13' 5"	13'5"	13'5"	13'5"	13' 5"	13'5"
Width	96"	96"	96"	96"	96"	96"	96"	96"	96"	96"
Fresh Tank	49	49	49	49	49	49	49	49	49	49
Grey Tank	30	60	76	76	76	114	94	76	68	106
BlackTank	30	30	38	38	38	76	76	38	38	68



2025 Standard Sabre Packages

CONVENIENCE PACKAGE

- > 50 Amp Detachable Marine Style Power Cord
- **▶** Electric Auto-Level System
- ➤ Heated, Forced Air Underbelly w/ Enclosed Gate Valves
- > PVC Roof Membrane
- > Thermal Foil Protective Barrier
- Universal Docking Station w/ Black Tank Flush and Shower
- Vacuum Bond Laminated Sidewalls and Slide Outs
- Two Adjustable Power Awnings w/ t LED Lighting (NA 37FLL)
- > Aluminum Wheels w/ EZ Lube Hubs
- > Detachable & Adjustable Stable Steps (Primary Entrance)
- Convenient Sewer Hose Storage
- > Exterior TV Hookup w/ Co-Ax Connection
- > Friction Hinge Entry Door
- ➤ High Gloss Gel-coat Front Cap w/ LED Lighting
- > Outdoor LP Quick Connect
- > Tire Pressure Safety Sensors
- ➤ Large Folding Entry Assist Handle (Main Entrance)
- > Rear Ladder Prep
- > Solar Reflective Windows
- **▶** Black Glass Entry Door
- > Tankless Water Heater
- ➤ Dual Campsite Power Awnings (NA 37FLL)

BISTRO KITCHEN PACKAGE

- Colossal 12V Fridge w/ French Doors
- ➤ Solid Surface Countertops (NA 26BBR, 25RLS)
- Real Wood Lumbercore Cabinetry
- ➤ 30" Convection Air Fryer Microwave (NA 26BBR, 25RLS)
- > 17" Air Fryer Oven (26BBR, 25RLS Only)
- > Workstation Farm Sink
- ➤ Lighted Pantry w/ Motion Sensor Lighting (NA 26BBR, 25RLS)
- > High Rise Pulldown Kitchen Faucet w/ Spring Spout
- > Ceiling Fan (NA 26BBR, 25RLS)
- > Ambient Accent Lighting (Kitchen & Living Area)
- ➤ Black Opal Appliance Accents
- > Tuscan Wine Rack
- Spacious Hidden Pantry

ULTIMATE COMFORT PACKAGE

- Zebra Shades (Main Living Area & Kitchen)
- ➤ Twin 15K BTU Ducted Air Conditioners w/ Thermostat (26BBR, 25RLS, Single 15k)
- ➤ Bathroom Skylight (NA 37FLL)
- > Porcelain Stool (NA 26BBR, 25RLS)
- **➤** Mockstatic Fan
- > Tri-Fold Sleeper Sofa
- ➤ Soft Ambient Décor Pendant Lighting
- Camper King Bed (NA 26BBR, 25RLS)
- Over-Sized Bed Slides (NA 26BBR, 25RLS)
- > Large Residential TV
- Linoleum Flooring (Main Floor & Upper Deck)
- Dual High Output Charging Ports Throughout
- Exclusive MK Design Home Residential Collection
- Residential 5/8' Tongue & Groove Plywood Floor Decking
- Washer/Dryer Prep (NA 26BBR, 25RLS)
- > Over-Sized Slider Windows

^{*} All information contained in this brochure is believed to be accurate at the time of publication. However, during the model year, it may be necessary to make revisions and Forest River, Inc., reserves the right to make all such changes without notice, including prices, colors, materials, equipment and specifications as well as the addition of new models and the discontinuance of models shown in this brochure.

Therefore, please consult with your Forest River dealer and confirm the existence of any materials, design or specifications that are material to your purchase decision. Litho. U.S.A FOR 2391 P&W: 2024.02.26

Sabre 2025 Enhancements

ALL MODELS	36FLX
NEW DÉCOR COLOR-COFFEE & CREAM	2ND AWNING
EXTERIOR SLAM LATCHES ON BAGGAGE DOORS	HIDDEN PANTRY BEHIND ENTERTAINMENT CENTER
NEW EXTERIOR GRAPHICS	HEADBOARD WITH HIDDEN STORAGE
HIDDEN HINGES	OVERSIZED BEDROOM SLIDES
MAGNETIC CABINET DOOR LATCH CATCHES	LARGER DRESSER
BAR PULL CABINET HANDLES	TRIPLE SLIDE CLOSET DOORS
NEW REDDED GLASS CABINET DOORS	CAMPER KING BED WITH MORE WALK AROUND ROOM
WORKSTATION SINK	LARGER WINDOW IN BEDROOM
BLACK OUT SHADES IN BEDROOM	PULLOUT STORAGE IN MASTER BATHROOM
LED LIGHTING UNDER THE BED	
MOCKTASTIC ATTIC FAN	37FLH
SOFT AMBIENT DÉCOR PENDANT LIGHTING	2ND AWNING
SOLAR UPGRADE TO 200 WATT PANEL	CAMPER KING BED WITH MORE WALK AROUND ROOM
NEW LINOLEUM AND FLUSH FLOORS	
NEW COUNTERTOP DESIGN	37FLL
25RLS	HEADBOARD WITH HIDDEN STORAGE
2ND AWNING	STORAGE IN STEPS TO LOFT
26BBR	PULLOUT STORAGE IN MASTER BATHROOM
2ND AWNING	DRAWERS IN STAIRCASE
32BHT	CAMPER KING BED WITH MORE WALK AROUND ROOM
2ND AWNING	38DBL
HEADBOARD WITH HIDDEN STORAGE	2ND AWNING
OVERSIZED BEDROOM SLIDES	HIDDEN PANTRY BEHIND ENTERTAINMENT CENTER
LARGER DRESSER	HEADBOARD WITH HIDDEN STORAGE
TRIPLE SLIDE CLOSET DOORS	OVERSIZED BEDROOM SLIDES
CAMPER KING BED WITH MORE WALK AROUND ROOM	LARGER DRESSER
LARGER WINDOW IN BEDROOM	TRIPLE SLIDE CLOSET DOORS
PULLOUT STORAGE IN MASTER BATHROOM	CAMPER KING BED WITH MORE WALK AROUND ROOM
SUPER SOFA WITH COLLAPSIBLE TABLE THAT FUNCTIONS AS AN END TABLE	LARGER WINDOW IN BEDROOM
	PULLOUT STORAGE IN MASTER BATHROOM
32GKS	SUPER SOFA WITH COLLAPSIBLE TABLE THAT FUNCTIONS AS AN END TABLE
2ND AWNING	
HIDDEN PANTRY BEHIND ENTERTAINMENT CENTER	
HEADBOARD WITH HIDDEN STORAGE	
OVERSIZED BEDROOM SLIDES	FEATURES REMOVED
LARGER DRESSER	BATTERY
TRIPLE SLIDE CLOSET DOORS	
CAMPER KING BED WITH MORE WALK AROUND ROOM	2025 MODEL LINELID
LARGER WINDOW IN BEDROOM	2025 MODEL LINEUP
PULLOUT STORAGE IN MASTER BATHROOM	25RLS, 26BBR, 32BHT, 32GKS, 36FLX, 37FLH, 37FLL, 38DBL, 38DBP



- Solar Reflective Windows
- High Density Block Foam Insulation
- 2" Vacuum Bonded Side Walls
- Flip-up Sturdy Step
- Tire Pressure Sensors
- 8 Lug Wheels
- Welded Aluminum Framed Sidewalls
- 17 Auto Level
- Enclosed, Insulated, and Heated Underbelly with Dedicated Duct Work from Furnace
- 2" Vacuum Bonded Slide Boxes
- Color Infused Gel Coat Aerodynamic Front Cap

ROOF

- Four System Slide Seal
- 2 Ladder Prep
- Roof Membrane with Lifetime Warranty
- Roof Mounted Solar Panel 4
- Two 15k BTU Air Conditioners
 - (One Included on Half-Tons)
- Walkable Roof Decking
- Thermal Reflective Foil Wrap (Roof & Front Cap)
- Insulated Racetrack A/C Duct System
- 5" Bowed Truss Roof Design

INTERIOR

- Full Length Front to Back Floor 2' x 3' Joists
- 22 5/8" Tongue & Groove Plywood
- Batton Insulated Ceiling, Floor, Cap and Rear Wall
- Solid Wood Stile Built Cabinetry



FOR MORE INFORMATION PRODUCT LINE SCAN THE QR CODE.

SABRE TRAINING SITE





Set Up Instructions

SCAN THE QR CODE OR ENTER THE
WEB ADDRESS BELOW AND FOLLOW
THE STEPS TO SET UP THE LINK ON
YOUR MOBILE DEVICE



HOME | Sabre Training Site (sabresoutheast.com)





SABRE

SWEET16

LOADED WITH STANDARD FEATURES

HIGH EFFICIENCY

12 VOLT DOUBLE DOOR

REFRIGERATOR

FRENCH DOOR REFRIGERATOR

- 12v Refrigerator
- 16 cu.ft. of storage
- Low amperage draw
- Frost-Free freezer
- Sure-Seal closing mechanism seals tightly to protect your cold storage during travel
- French doors provide beautiful aesthetics and offer easy accessibility







WATERFALL WORKSTATION SINK

- This versatile modern sink offers a range of features and accessories.
- The double bowl sink features a two-layer workstation bowl design with sound-absorption technology that guarantees quieter operation.
- Task basket, colander, glass washer, counter-top control strainer, cutting board, soap dispenser.
- Pull-down faucet with a multi-function head, additional waterfall faucet.







Solid surface countertops offer a residential feel and are beautifully contoured for your family's safety.

- The smooth and durable surface makes cleaning and sanitizing a breeze.
- The seamless edges prevent all peeling, moisture penetration, and mold.



3

SOLID SURFACE COUNTERTOPS







DAY / NIGHT ZEBRA SHADES

Zebra Shades give you both a residential style and maximum versatility.

- Gives you the ability to filter natural light at the level of your choice
- Complete blackout capability
- High end style, without sacrificing practicality





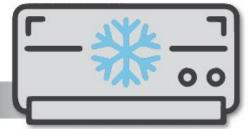
5

REAL WOOD CABINETRY

In house, custom
built cabinetry
combines real wood
lumber core with
true Amish
craftsmanship, to
provide high quality
cabinets with
structural integrity
and durability.



SABRE







DUAL 15K BTU WHISPER COOL AIR CONDITIONERS

DUAL Air Conditioning units provide a combined 30,000 BTUs with 50 amp service.

- Low Profile
- Dual Climate Control
- Energy Efficient
- Whisper Quiet
- · Circular "Race Track" Ducting





SABRE



TANKLESS WATER HEATER

Tankless water heater provides endless hot water to owners that are connected to city water or fresh water supply.

- 42,000 BTUs provides the optimum performance for an RV's plumbing
- · Quiet, brushless motor
- · 12V power operates at less than 3 AMPs
- · Freeze protection provides reliable winter use
- Designed specifically for recreational vehicles
- Microprocessor continuously monitors the inlet water flow and temperature
- Digital Control Panel









AMBIENT ACCENT LIGHTING

Kick back and enjoy our relaxing ambient accent lighting.

- Soft White LED is easy on the eyes
- Enjoy ambient lighting featured in kitchen and main living area





SABRE





AUTO LEVELING SYSTEM

Each Sabre is equipped with a fully interactive touch screen, two independently driven front landing gear legs, and two rear leveling jacks.

This system offers owners the ability to auto level the RV without the use of leveling blocks or the need to manually deploy jacks one at a time.

The easy-to-read, interactive touch screen operates all leveling jacks manually or just press OK and walk away!

- Fast & lightweight system
- User-friendly touchpad, with both auto and manual mode
- Large footpads
- · Consistently levels and stabilizes
- Auto reconnect and hitch height memory allows for hassle-free hookup to tow vehicle
- · Fully interactive touch screen
- Manual overrides on all jacks








VACUUM BONDED LAMINATED WALLS

- Each sidewall and slide wall is cured 15-18 minutes at 144 tons of pressure to provide a stronger bond than our competitor's pinch rolling process
- Double-welded aluminum sidewalls and slides are specifically engineered for each floor plan
- Electro-Galvanized Steel Backers (EGS) are laid in place prior to lamination to provide better screw retention
- Each wall is tested for thorough glue coverage and bonded strength














TIRE PRESSURE SENSORS

- E7Z-Read
 The Caps
- The indicator on EZ Read Tire Caps alerts you to changes in your tire pressure.
- Even if your vehicle comes installed with a tire pressure monitoring system, not all TPMS show which tire is low. With EZ Read Tire Caps, you can quickly see which tire needs more air.
- · Extends the life of tires
- · Improves traction & mileage
- Easy to use
- Replaces gauges & dials
- Fits all standard air valves
- · Helps prevent flats & blowouts







12

SOLAR REFLECTIVE WINDOWS

Solar Reflective Glass Windows provide outside views and more privacy.

- Keeps interior cool by blocking heat from the sun
- · 3mm thickness
- Reflective glass provides a beautiful aesthetic compared to clear or tinted glass





SABRE

SOLAR REFLECTIVE WINDOWS

SUPERIOR HEAT CONTROL.

Solar reflective glass is specifically engineered to reflect a substantial portion of the sun's rays, significantly reducing the amount of heat that penetrates the interior. This feature is paramount for maintaining a cooler environment inside the travel trailer without overly relying on air conditioning. This capability outperforms dark tint and clear glass, which absorb more heat and can lead to higher interior temperatures.

ENHANCED UV PROTECTION.

While dark tints can offer UV protection, solar reflective glass typically provides superior protection against harmful UV rays. It blocks out a significant percentage of these rays, more effectively protecting the skin and eyes of occupants and preventing the fading and deterioration of interior furnishings, fabrics, and surfaces.

ENERGY EFFICIENCY.

By significantly reducing heat buildup inside the trailer, solar reflective glass enhances the vehicle's energy efficiency. It reduces the need for air conditioning, which not only conserves energy but also extends the lifespan of the vehicle's HVAC system and reduces fuel consumption or electrical usage when stationary. This efficiency is a step up from what dark tint and clear glass can offer, especially in regions with high solar intensity.

PRIVACY AND AESTHETICS.

Solar reflective glass offers a sleek, modern look that can be aesthetically pleasing. During the day, its reflective surface provides privacy from the outside without sacrificing the view from the inside. This dual benefit of privacy and unobstructed views is something that dark tint can partially provide and clear glass cannot offer at all.

DURABILITY AND MAINTENANCE.

Solar reflective glass is often more durable and scratch-resistant than traditional tinted films applied to clear glass. It's designed for longevity and maintains its reflective properties without the risk of peeling or bubbling, common issues with aftermarket dark tints.

COMFORT AND VISIBILITY.

Solar reflective glass strikes an optimal balance between reducing glare and maintaining visibility. It ensures that the interior is comfortable for the eyes even in bright sunlight, without the excessive darkness that can come from heavy tints, ensuring safety and enjoyment of the scenery.







Each Sabre is equipped with the Juice Pack feature for off-grid support. It includes a 100W roof mounted solar panel (expandable to 750W), series 27 battery, dual battery box, battery disconnect, volt meter and 40AMP solar charger.

- No portable battery box required
- Flip the battery disconnect switch to the "on" position and your Sabre is powered up





JUICE PACK SOLAR PACKAGE





DSLR-C40 Solar controller



Our DSLR-C40 Solar controller is optimized the simplest most effective way to install with a 1-200w panel system or a multi-panel 600w system.



Easy dealer or end user upgrades using our parallel wiring MC4 Y adaptor cables, simply choose to add 1 or 2 extra 200 Watt panels and configure using the correct Y adaptor.





Higher shade tolerance on upgraded multi-panel systems, since panels don't affect each when wired in parallel.



Stabilized voltage: Parallel wiring maintains a consistent voltage that matches the output of a single panel or multi-panel system.



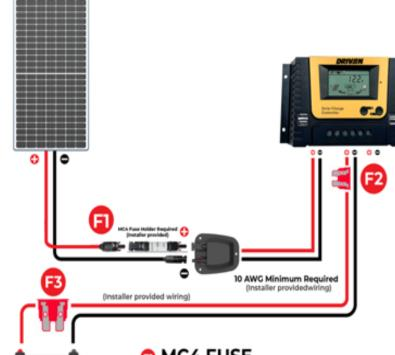
Upgraded system reliability: If one solar panel fails in a parallel system, the other panels continue to operate, ensuring continued energy production and increased system reliability.



OTHER BRANDS

When wired in series, if a solar panel fails, the entire system will be affected and not function to full capacity.

DRIV=N.



MC4 FUSE

15 AMP MC4 Fuse will protect the wiring coming from the solar panel to the Solar Controller.

ATC FUSE

20 AMP ATC Fuse will protect wiring with current coming out of the Solar Controller going towards the Battery.

ATC FUSE

20 AMP ATC Fuse will protect the wiring connection coming out of the Battery running toward the Solar Controller.



Each Sabre is equipped with our Extended Season Polar Package. This includes an insulated, foil-wrapped roof and an insulated, fully serviceable and heated underbelly.

EXTENDED SEASON POLAR PACKAGE

ROOF CONSTUCTION:

- Thermal Foil Wrap
- 16" On Center Trusses
- 3/8" Decking
- · Industry Leading Protective Roof

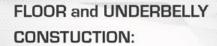













- · High Density Foam Insulation
- 5/8" Tongue/Groove Plywood
- Ducted Heat to Underbelly
- Enclosed Dump Valves
- · Easy Access Underbelly for **Full Serviceability**















15

SECURE SLAM LATCH INSULATED DOORS

- Exterior Slam Latch Baggage Doors
- Sturdy steel construction with rust-resistant black powder coat finish
- Includes 2 latch parts and 1 key
- Component with the handle installs on the front of the door and the other part installs behind the door





Industry Leading Protective Roof Membrane



- Lifetime warranty on PVC roof membrane
- Maximum protection against water penetration
- Highly flexible roof membrane
- · Virtually maintenance free



INDUSTRY LEADING PROTECTIVE ROOF







You Deserve

SABRE PRICE	BRAND X PRICE
\$	\$

MORE!



CADDE	BRAND
SABRE	X
VACUUM BOND LAMINATION vs. PINCH ROLLED	
TANKLESS HOT WATER HEATER	
16 CU FT DOUBLE DOOR 12V REFRIGERATOR	
30" CONVECTION/AIR FRYER/MICROWAVE COMBO	
38/76 GAL. BLACK WATER CAPACITY	
76 GAL. GREY WATER CAPACITY	
8 LUG WHEELS vs 6 lug	
7000 LB AXLES vs 5500-6000 LB	
ACCENT LIGHTING UNDER KITCHEN ISLAND	
ACCENT LIGHTING ABOVE CROWN MOLDING	
RACK AND PINION FLOOR SLIDES	
TRIPLE SLIDE DOORS ON WARDROBE CLOSET	
INTERIOR CONVENIENCE CENTER	
LINOLEUM THROUGHOUT (CARPET FREE)	
REAL WOOD CABINETRY vs PARTICLE BOARD	
TELESCOPING ROOF LADDER PREP	
SHOWER WITH SEAT	
SOLID SURFACE KITCHEN COUNTERTOPS	
PET PANTRY	
AUTO LEVELING SYSTEM WITH HITCH MEMORY	
FULL WALK ON ROOF	
200W JUICE PACK SOLAR SUPPORT SYSTEM (600W PREP)	
SOLAR REFLECTIVE WINDOWS	
ECO COATED FRAMES	

2025 WARRANTY COVERAGES

AXLES

Limited 6 years

GRAPHICS

5 years

LINOLEUM

7 years

TIRES

5 years against manufacturer defects

1 year no excuses guarantee

1 year roadside assistance

FRAME

1 year



12 MONTH ROADSIDE ASSISTANCE

This service provides you with 24/7 coverage for the following services:

- Towing
- Jump Starts
- Tire Assistance
- •Delivery of Fuel and Emergency Fluids
- Locksmith/Lockout Service
- •Winch Out
- Technical Support
- •RV Mobile Mechanic



FOREST RIVER FACTORY
WARRANTY

1 YEAR

AIR CONDITIONER

2 years

FURNACE

Limited 2 years

OVEN

1 year

MICROWAVE

1 year

TANKLESS WATER HEATER

Limited 2 years

12V RESIDENTIAL REFRIGERATOR

1 year

AUTO LEVELERS

1 Year

All information contained on this website is believed to be accurate at the time of publication. However, during the model year, it may be necessary to make revisions and Forest River, Inc. reserves the right to make changes without notice, including prices, colors, materials, equipment and specifications as well as the addition of new models and the discontinuance of models shown on this website. Therefore, please consult with your Forest River, Inc. dealer and confirm the existence of any material, design or specifications that are material to your purchase decision

SABRE FRAMES

A STRONG FOUNDATION
IS THE BASIS FOR
STRONG CONSTRUCTION





NXG Frame

The NXG Frame is a superior quality, highly engineered frame that provides customers with a strong, light weight, consistent foundation on which to confidently build the floorplan to your specific design.

PRECISELY ENGINEERED FOR EACH SPECIFIC MODEL

- -Mechanically and CNC applied to achieve the desired positive camber, specific to each floorplan
- -CNC controlled rail fabrication eliminated inconsistency of frame components, including spring axle hanger placement
- -Manual welding is minimized. Common components are robotically welded for consistent quality
- CNC and robotic welding eliminate inconsistent placement of frame component parts.
- SABRE DOES NOT BUILD YOUR "HOUSE" ON ANOTHER HOUSE'S FOUNDATION

FULLY PROTECTED FROM CORROSION

- -Component parts are painted separately, then assembled.
- -E-coated and powder coated which eliminates corrosion caused by incomplete paint coverage
- COMPETITORS ARE UNABLE TO OFFER FULL PROTECTION FROM CORROSION

SUPERIOR STRENGTH

- -Manufactured with HSLA High Strength Low Alloy Prime Steel with specifically controlled properties
 - -HSLA eliminates frame failures due to sub-standard steel
 - -HSLA eliminates the potential for uneven main rails that cause varying camber and squareness
- -All fastened components are joined with Huck® fasteners. Huck® fasteners provide consistent clamp load
 - -Huck fasteners are commonly applied the bridge construction, trucking and aerospace industries.



ONE YEAR OF FREE ROADSIDE ASSISTANCE

FROM THE DATE OF DEPONAGE, MENUISAT DEPONAGES ONLY

Providing safety and convenience for Forest River owners and their families while on the road.

Forest River Roadside Assistance is provided to you FREE by Forest River Inc. for one year from the purchase of a new Forest River RV. Your complimentary first year of coverage includes the following services:

TOWING

WINCH OUT

TIRE ASSISTANCE*

RV MOBILE MECHANIC*

MOBILE TIRE SERVICE*

DEALER LOCATOR SERVICES

JUMP STARTS

TECHNICAL SUPPORT

DELIVERY OF FUEL AND EMERGENCY FLUIDS* LOCKSMITH/LOCKOUT SERVICE*

*Customers are responsible for the cost of delivered parts, fluids, repairs, and/or labor.

If you purchased your RV PRIOR TO 1/1/2024, call If you purchased your RV ON OR AFTER 1/1/2024, call

866-209-2895

800-608-2751



Emergency Roadside Assistance is applicable when you are traveling with your RV or using your RV in a Campground/RV Park and applies for mechanically disabling events.

TOWING

Towing your RV, or the tow vehicle when towing your RV, to the nearest qualified repair facility.

TIRE ASSISTANCE

Changing flat tires using a mounted and inflated spare tire, delivering comparable tires to disablement sites, or towing vehicles to a tire facility. The cost of a delivered replacement tire, alignment, mount and dismount, and balancing is not covered. Customers are responsible for all charges related to on-site repairs, including but not limited to parts and labor costs.

MOBILE TIRE SERVICE

In the event of a tire-related breakdown, a mobile tire service company may be dispatched to mount a like tire to the customer's vehicle. Mobile Tire Service is not available in all areas. Towing to the nearest qualified repair facility will be provided if Mobile Tire Service is not available. Customer responsible for all parts and labor fees.

JUMP STARTS

Jump-starting vehicles' dead batteries or towing vehicles to qualified repair facilities.

DELIVERY OF FUEL AND EMERGENCY FLUIDS

Delivering fuel, oil, and water, as necessary, to remedy disablements. Customers are responsible for the cost of fluids.

WINCH OUT

For RVs that can be accessed from an established and maintained road, highway, thoroughfare, or street.

RV MOBILE MECHANIC

Dispatching of a mechanic to the site of mechanically-disabled vehicles. Customer is responsible for all charges related to on-site repairs, including but not limited to parts and labor costs.

DEALER LOCATOR SERVICES

Assisting customers to the closest qualified service facility when they're in unfamiliar territory.

TECHNICAL SUPPORT

Features 24/7 technical assistance from our staff of RVIA/RVDA and ASE Certified technicians, who speak directly with customers to troubleshoot operational issues. Should you need emergency roadside assistance, our vast network of providers offers a wide range of services to handle your unique RV.

LOCKSMITH/LOCKOUT SERVICE

Providing locksmith services, opening locked vehicles, and/or obtaining replacement keys. Customers are responsible for all charges related to on-site repairs, including but not limited to parts and labor costs.

For your convenience, look for this sticker in your new unit:





CUSTOMER SERVICE CONTACT INFORMATION





Follow prompts to Sabre

260.499.2100



Email for dealers only

sabrewarranty@forestriverinc.com sabreparts@forestriverinc.com



Link for retail customer

https://forestriverinc.com/rvs/contactus/sabre

WHY CHOOSE SABRE?









Quality

Sabre is dedicated to crafting highquality campers designed for durability and maximum usability. Our commitment to excellence is reflected in our choice of materials and processes, such as 5/8" tongue-andgroove plywood flooring, vacuumbonded sidewalls, and 2" sidewalls with high-density block foam insulation. These features elevate your camping experience but also minimize future maintenance costs, allowing you to focus on enjoying your adventures.

Luxury

Sabre offers customers a truly luxurious travel experience with our thoughtfully designed, feature-rich units. Enjoy highend amenities like solid surface countertops, exquisite wooden core cabinetry, and residential-style kitchen appliances, among many other remarkable features. Every detail is crafted to elevate your journey and provide the comfort of home wherever you roam.

Affordability

With Forest River's incredible buying power, Sabre delivers luxurious features typically found in expensive brands—all at a fraction of the cost! Just imagine the adventures you could embark on and the experiences you could create with all that money saved! The possibilities are endless!

Intentionality

Sabre intentionally designs each floor plan to maximize every inch of space for ultimate usability and convenience. With a focus on efficiency, we offer a variety of smart storage solutions in every unit, including cleverly hidden storage options, ensuring you can fully utilize your space and enjoy a clutter-free experience.







OUR MISSION

At Sabre, we are committed to redefining the RV experience by delivering high-quality, luxury 5th wheel trailers that remain accessible to all. Our mission is to combine exceptional craftsmanship, innovative design, and affordable pricing, allowing families and adventurers to explore the open road without compromise. We strive to create a community of enthusiasts who value comfort, style, and unforgettable journeys, all while enjoying the freedom of affordable luxury.